

INVALDA INVL 2019 Q3 RESULTS' FACTSHEET

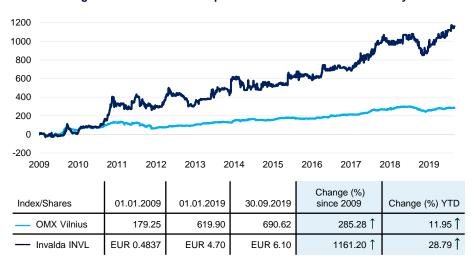
Invalda INVL is an asset management group whose companies have been entrusted with the management of assets of over EUR 1 billion by more than 200 thousand clients.

Companies in the Invalda INVL group manage pension and mutual funds, alternative investments (private equity, private debt and other financial instruments), individual portfolios and other financial instruments.

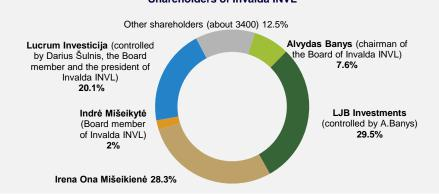
Founded in 1991 by a group of academics to accumulate funds and carry out investment activities. Over its history Invalda INVL has executed deals worth more than EUR 1.4 bln.

Listed on the stock exchange since 1995.

Changes in Invalda INVL share price and OMX Vilnius index over 10 years



Shareholders of Invalda INVL



More information www.invaldainvl.com

	Group's		Company's		
	9 months	9 months	9 months	9 months	
EUR thousand	2018*	2019	2018*	2019	
Non-current assets	55,552	73,852	58,676	73,516	
Current assets	13,096	11,315	8,592	7,657	
Equity	65,409	79,668	65,409	79,424	
Non-current liabilities	1,484	2,982	1,360	1,307	
Current liabilities	1,755	2,517	499	442	
Result before taxes	289	14,227	307	14,128	
Net result	289	13,652	289	13,632	

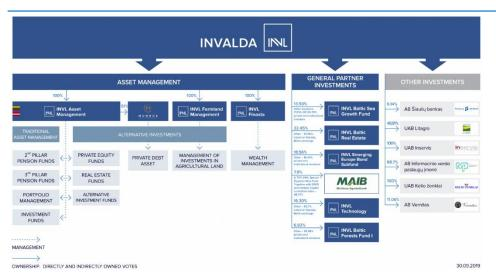
Calculation	of the net ass	eat value of In	IVMI chiev
Calculation	or the net ass	set value of in	vaida iivvi

EUR thousand	Evaluation criteria	30.09.2018*	30.09.2019	
Investment into asset management	Equity method	8,682	11,137	
Investments into INVL Baltic Sea Growth Fund (commitment to invest is excluded)	Fair value of net assets	-	3,547	
Investments into INVL Baltic Real Estate	Market price	10,508	11,010	
Investments into Moldova- Agroindbank	Comparative method of multipliers	4,721	6,857	
Investments into INVL Technology	Market price	2,589	2,836	
Subsidiary cash and investment into investment fund	Fair value of net assets	6,449	5,684	
Investments into Litagra (including loans granted)	Comparative method of multipliers	9,898	15,985	
Investments into Šiauliai Bank	Market price	18,450	16,804	
Investments into Inservis (including loans granted)	Comparative method of multipliers	2,592	3,921	
Investments into other subsidiary companies (including loans granted)	Fair value of net assets	690	550	
Other loans, other assets	Book value	1,121	950	
Cash and cash equivalents	Book value	1,568	1,892	
Total assets	Book value	67,268	81,173	
Liabilities	Book value	1,859	1,749	
Net asset value	Book value	65,409	79,424	
Net asset value per share	Book value	5.66	6.84	

^{*}The figures have been recalculated taking into account the impact of IFRS 15 on the final figures in the annual audited financial accounts for 2018



INVALDA INVL 2019 Q3 RESULTS' FACTSHEET



ASSET	MAN	AGFM	FNT

ASSET

INL MANAGEMENT	MANAGEMENT	INL FIN	NASTA	INL MANAG	SEMENT	M O N D O S
EUR million		2018		30.09.2019		
(if not stated otherwise)	Lithuania	Latvia	Total	Lithuania	Latvia	Total
Number of clients, thousand	150.4	51.9	202.3	178.4	51.9	230.3
Amount earned to clients			(21.9)			89.3
Asset under management**	600.3	75.1	675.4	904.9	89.7	994.6*
2nd pillar pension funds	353.3	69.3	422.6	480.3	88.3	568.6
3rd pillar pension funds	23.9	1.2	25.1	32.6	1.4	34.0
Investment funds	66.3	-	66.3	57.4	-	57.4
Portfolios	52.0	-	52.0	73.9	-	73.9
Alternative assets	104.8	4.6	109.4	260.7	-	260.7
Revenues (January – September)	5.0	0.5	5.5	7.07	0.35	7.42
Profit before tax (January – September)*** (EUR thousand)	(193)	48	(145)	1,212	(200)	1,012

FMĮ INVL

(N

FARMLAND

* Assets under management exceed EUR 1 billion as of 31.10.2019.

ASSET

- ** Eliminated investments into own products, for which management fee is not charged.
- *** According to accounting data of Invalda INVL. The figures have been recalculated considering the impact of IFRS 15 on the final figures in the annual audited accounts for 2018

OTHER MAJOR INVESTMENTS AS OF 30.09.2019

Company	Activity	Directly owned share, %	Value of the owned shares 30.09.19, mln. EUR	Profit from investment mln. EUR		
General partner investmen	ts					
INVL Baltic Sea Growth Fund bsgf.invl.com	The largest private equity investment fund in the Baltic countries. The fund is intended for professional investors.	13.50%	3.5	0.1		
BALTIC REAL ESTATE www.invlbalticrealestate.com	Investments in commercial real estate company, acting as a closed-end investment company.	32.45%	11.0	1.2		
Moldova Agroindbank https://www.maib.md/	The largest commercial bank in Moldova providing a full range of financial services	7.9%	6.9	3.3		
TECHNOLOGY www.invltechnology.com	Investments in information technology company, acting as a closed-end investment company.	14.46%	2.8	0.3		
Other historical investments						
LITAGRA www.litagragroup.lt	Primary agricultural production company that concentrates on agriculture - the cultivation of grain, milk and feed production.	48.81%	16.0	3.8		
ŠIAULIŲ 🎁 BANKAS	Lithuanian commercial bank providing financial services for business and private clients.	5.48%	16.8	4.5		
PASTATU PRIEŽI ORA www.inservis.lt	Facility management companies' group	100%	3.9	0.1		